Comparison of MERRA-2 and ECCO-v4 ocean surface heat fluxes: Consequences of different forcing feedbacks on ocean circulation and implications for climate data assimilation Ehud Strobach^{1,2,†}, Andrea Molod¹, Gael Forget³, Jean-Michel Campin³, Chris Hill³, Dimitris Menemenlis⁴ and Patrick Heimbach⁵ ⁺ *E-mail:* ehud.strobach@nasa.gov ¹University of Maryland, ²NASA Goddard Space Flight Center, ³Massachusetts Institute of Technology, ⁴NASA Jet Propulsion Laboratory, ⁵University of Texas at Austin

Introduction

data-assimilation coupled (DA), In feedbacks between the ocean and the atmosphere are active, but, depending on the system "flavor", they are constrained by the observations. We demonstrate that insights about coupled DA can be gained in an ocean only setup and using different forcing methods which act to limit some of the feedbacks and replace the constraining effect of observations in coupled DA.

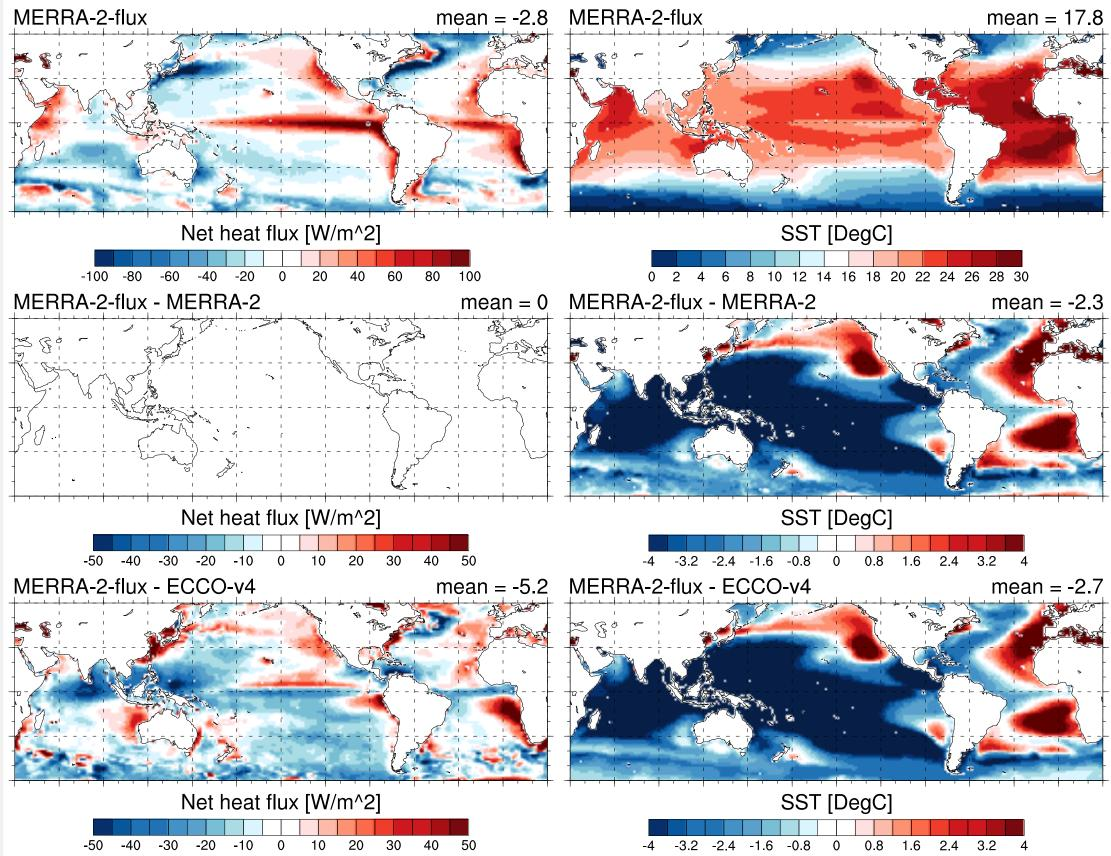
2. Experimental Setup

We ran MITgcm ocean model (ECCO-v4 underlying ocean model) forced with fields from MERRA-2 (for which GEOS is the underlying atmospheric model) between 1992 to 2011. Different forcing methods were used to imitate different "flavors" of a coupled GEOS-MITgcm DA system in an ocean-only setup. By doing so we were able to turn off different air-sea feedbacks which, in a coupled DA setup, are partially muted by the constraining observations. experiments, therefore, Of set The represents a range of active feedbacks in different "flavors" of coupled dataassimilation systems.

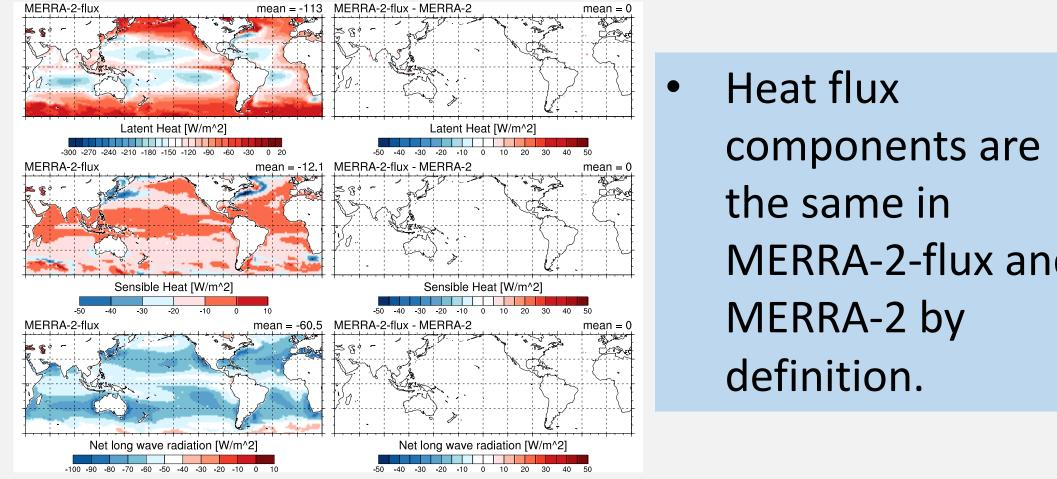
4. Conclusions

- atmospheric DA are Errors the IN propagate to different expected to components of the ocean model in a coupled DA. The "flavor" of the DA system will determine where the errors propagate.
- The investigation of air-sea flux errors in the uncoupled components of the model can help anticipate and avoid errors in the coupled version of the system.

3. Results



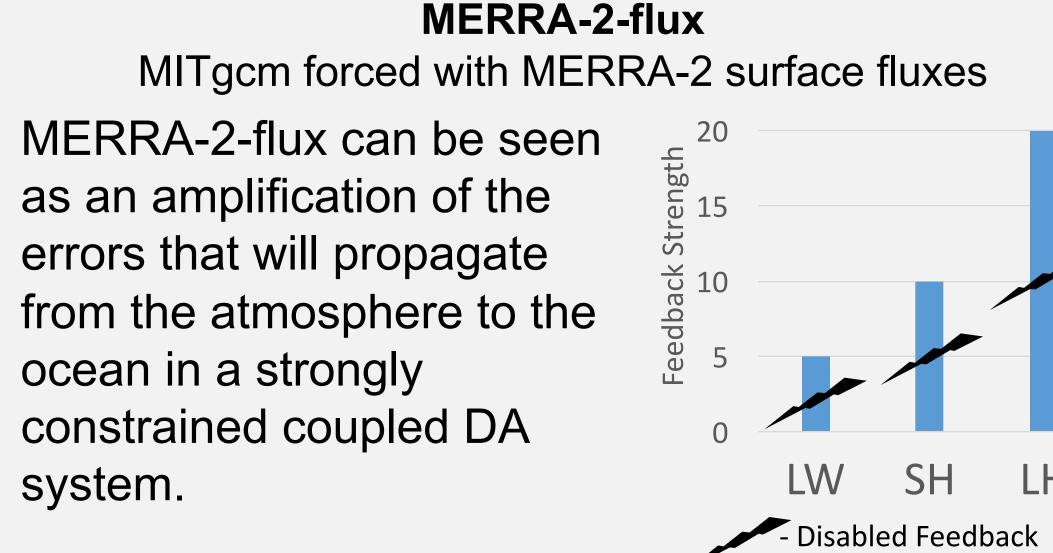
20-year average of net surface heat flux (upper left) and SSI (upper right) difference between MERRA-2-flux and the original MERRA-2 fields (middle); and difference between the MERRA-2-flux the ECCO-v4 fields (lower).



MERRA-2-flux 20-year average of latent heat, sensible heat and net long wave. The first column shows MERRA-2-flux fluxes, the second column shows MERRA-2-flux minus the original MERRA-2 fluxes, and the third column shows MERRA-2-flux minus ECCO-v4 fluxes.



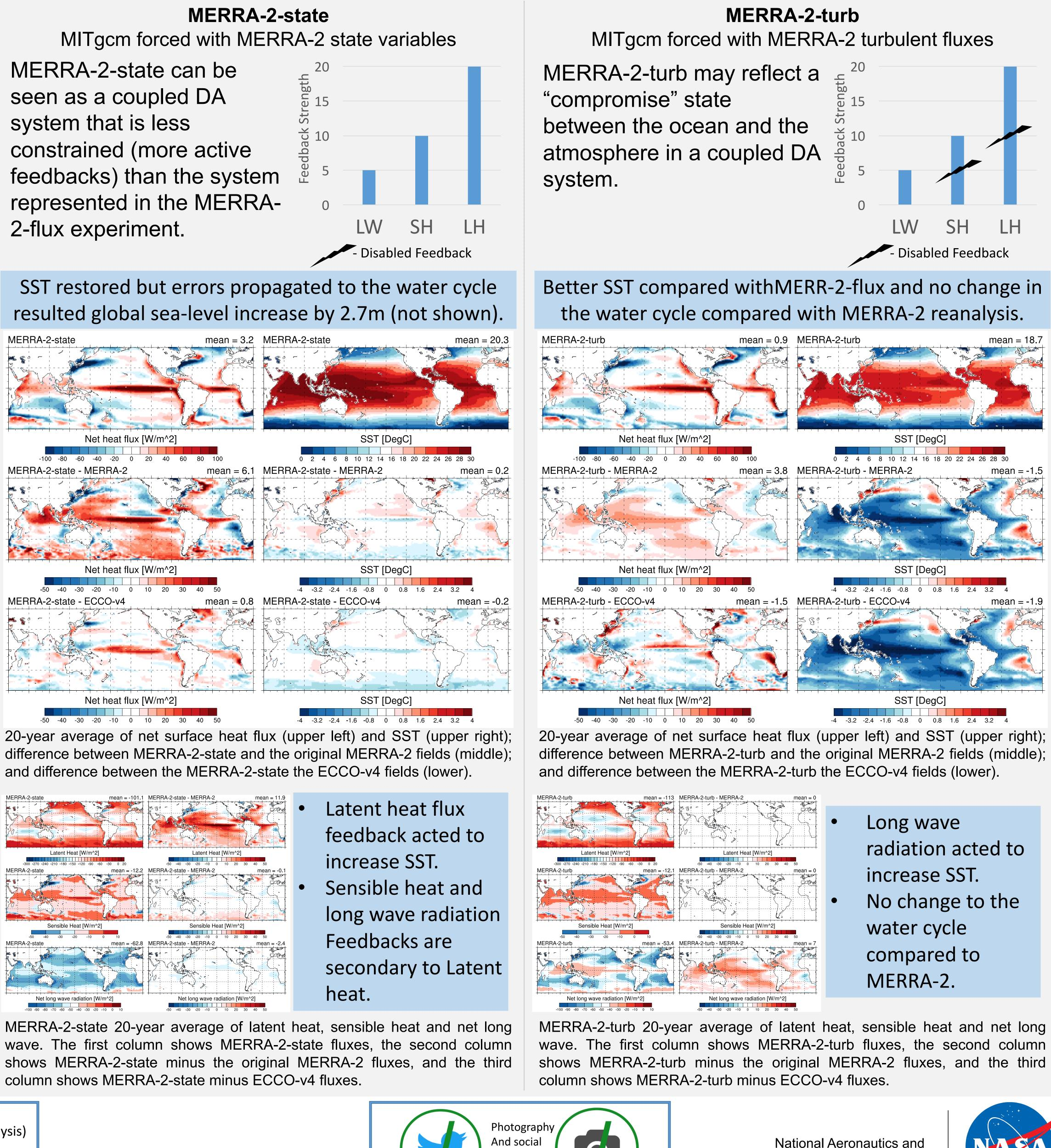
Nomenclature

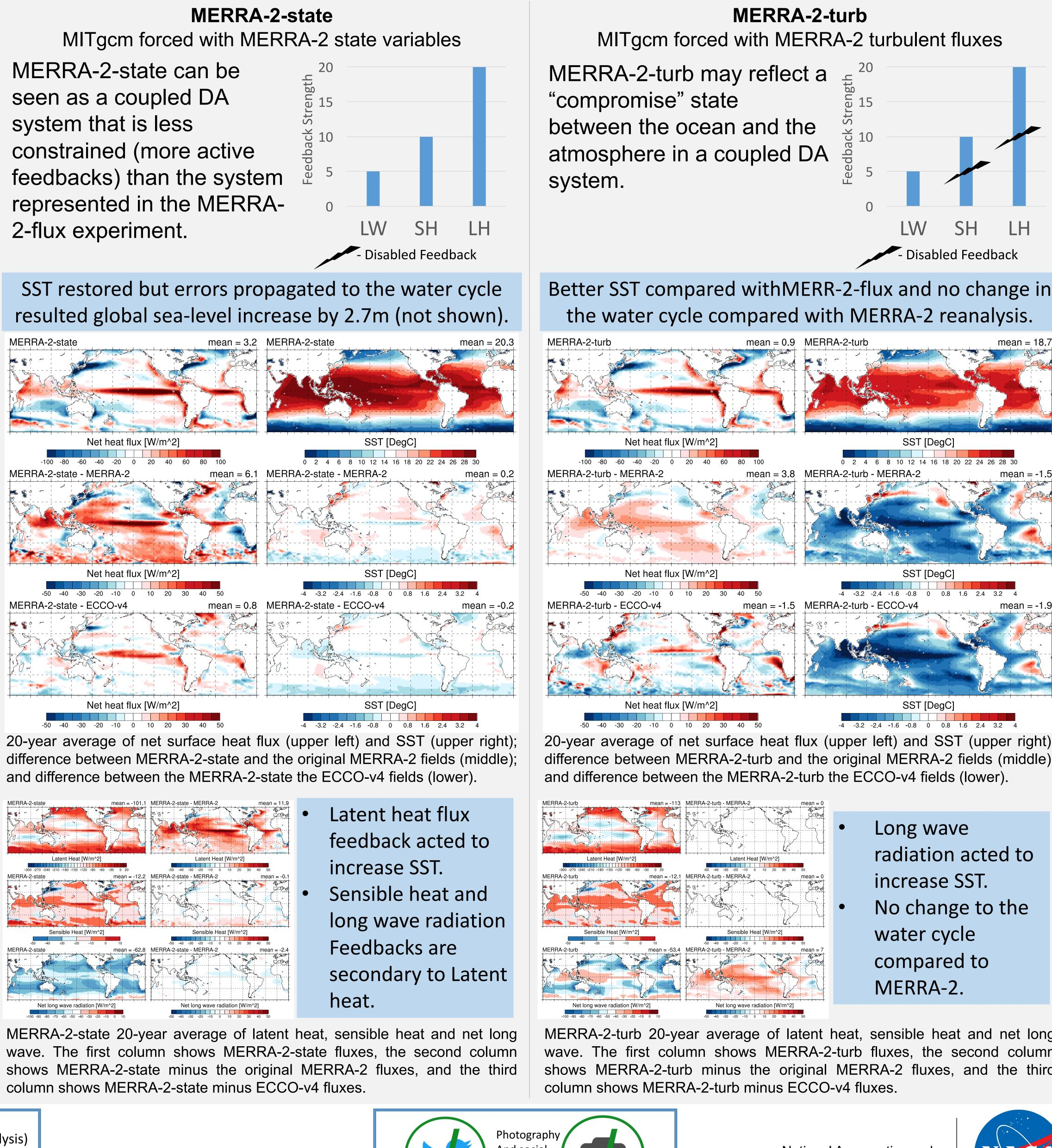


Negative MERRA-2 heat flux resulted in a large SST reduction compared with observational based products.

MERRA-2-flux and

LH






media

allowed

• MERRA-2: Modern-Era Retrospective analysis for Research and Applications, Version 2 (NASA GMAO atmospheric reanalysis) • GEOS: Goddard Earth Observing System Model – MERRA-2 underlying atmospheric model • ECCO-v4: Estimating the Circulation and Climate of the Ocean Version 4 (ocean state estimate) • MITgcm: Massachusetts Institute of Technology general circulation model – ECCO-v4 underlying ocean model





Web: essic.umd.edu/joom2

EGU2018-19432



National Aeronautics and **Space Administration**