### **Ensemble Data Assimilation:**

#### Perturbing the background state to represent model uncertainties

## Carla Cardinali Gabor Radnoti and Roberto Buizza



Tannersville (US) 2009

Slide 1

8<sup>th</sup>-Adjoint Workshop

#### **Ensemble Data Assimilation:** Perturbing the background state to represent model

uncertainties

$$\mathbf{x}_{a} = \mathbf{K}\mathbf{y} + (\mathbf{I}_{q} - \mathbf{K}\mathbf{H})\mathbf{x}_{l}$$
  
ata uncertainties model uncertainties

### outline

- EnDA perturbing y and x<sub>b</sub>

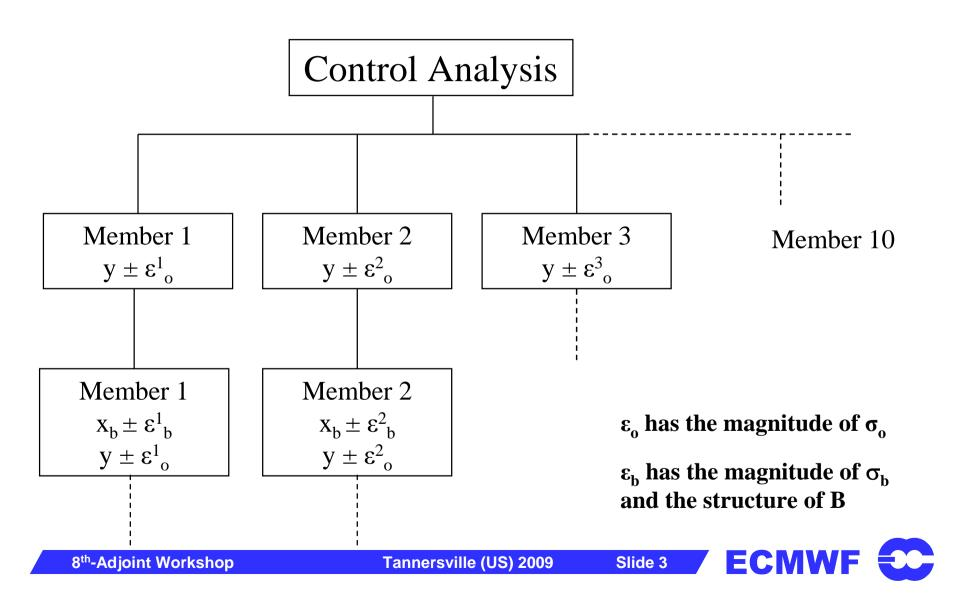
d

- Comparisons with EnDA with different model error representation and EnDA where only data error is represented
- Diagnostics on the B derived from all different EnDA
- EnDAs performance in the EPS
- Conclusion



#### **Ensemble Data Assimilation**

#### perturbing the background state to represent model uncertainties



#### **Ensemble Data Assimilation:** perturbing the background state to represent model uncertainties

$$\sigma^{2}(t) \to \sigma_{B}^{2}(t), \sigma_{R}^{2}(t)$$

$$\sigma^{2}(t+) \to \sigma_{B}^{2}(t+), \sigma_{R}^{2}(t+)$$

$$\sigma_{B}^{2}(t+) = \sigma_{Q}^{2}(t+) + L\sigma_{A}^{2}(t)L^{T} = \sigma_{Q}^{2}(t+) + \mathbf{L}\left(\frac{1}{\sigma_{B}^{2}(t)} + \frac{1}{\sigma_{R}^{2}(t)}\right)^{-1}\mathbf{L}^{T}$$

$$\sigma^{2}(t+) \to \left[\sigma_{Q}^{2}(t+) + \mathbf{L}\left(\frac{1}{\sigma_{B}^{2}(t)} + \frac{1}{\sigma_{R}^{2}(t)}\right)^{-1}\mathbf{L}^{T}\right], \sigma_{R}^{2}(t+)$$

 $\sigma^{2}(t) \rightarrow \sigma_{Q}^{2}(t), \sigma_{R}^{2}(t) \qquad \Upsilon$   $\sigma^{2}(t+) \rightarrow \sigma_{Q}^{2}(t+), \sigma_{R}^{2}(t+) \qquad \Upsilon$ 

To be compared with

Slide 4



### **Ensemble Data Assimilation Experiment set-up**

Realization:10 member

Resolution: T399T159L91

Period: 20081005-20081115

Model error representation:

Systematic kinetic energy loss numerical integrations and parametrization

ECMW

Slide 5

Infl**BS** Spectral Stochastic Kinetic Energy Backscatter scheme (Berner et al. 2009)

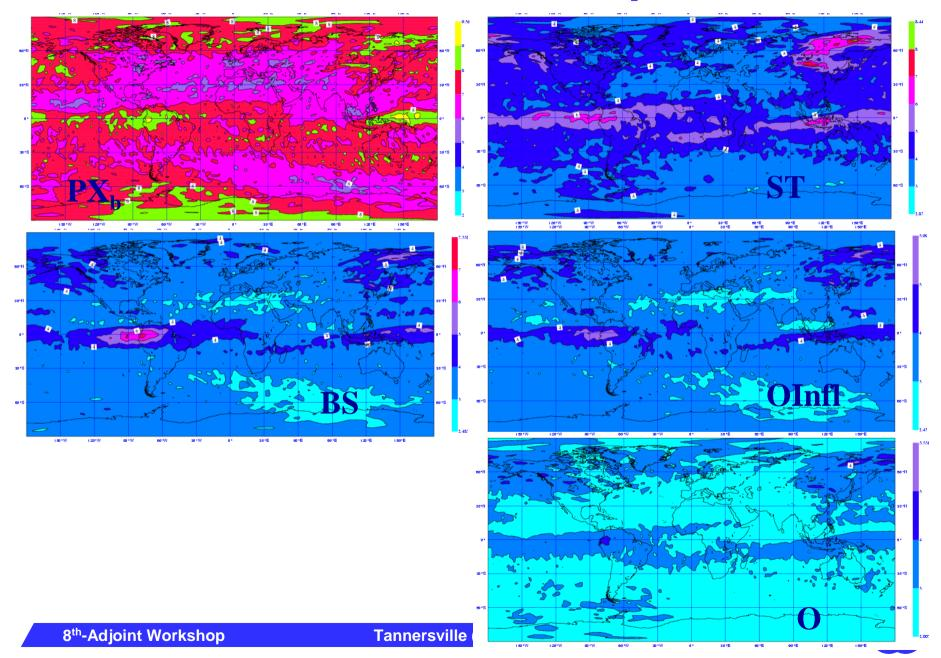
<sup>Infl</sup>ST Stochastic representation of model error associated to parametrized physical processes tendencies (Buizza et al. 1999)
 -PX<sub>b</sub> Perturbed background with gaussian random correlated

perturbation

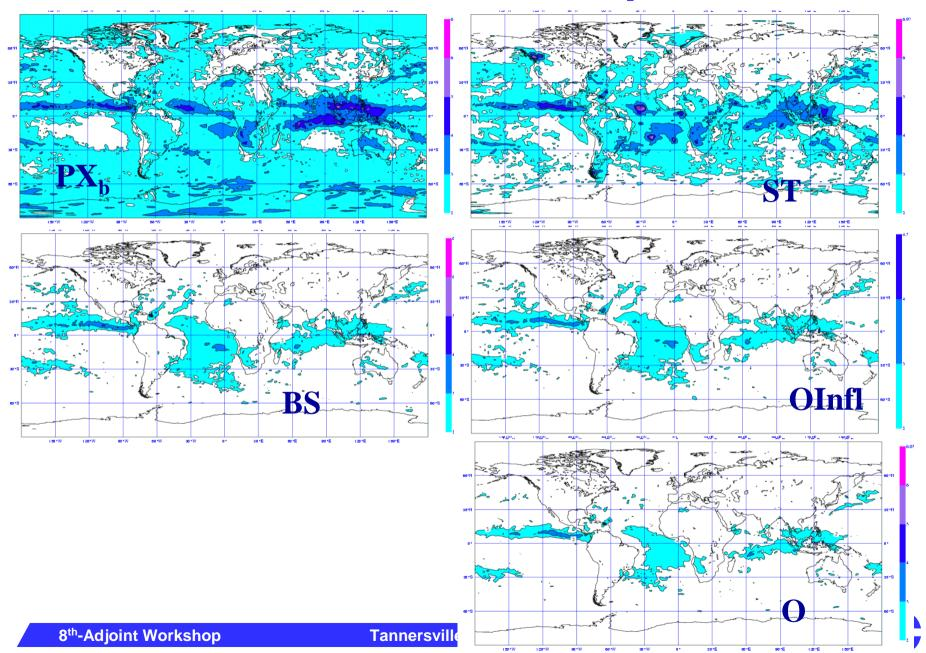
-O Perturbed observation with gaussian random perturbation

-OInfl Perturbed observation with gaussian random perturbation and inflated background error variances

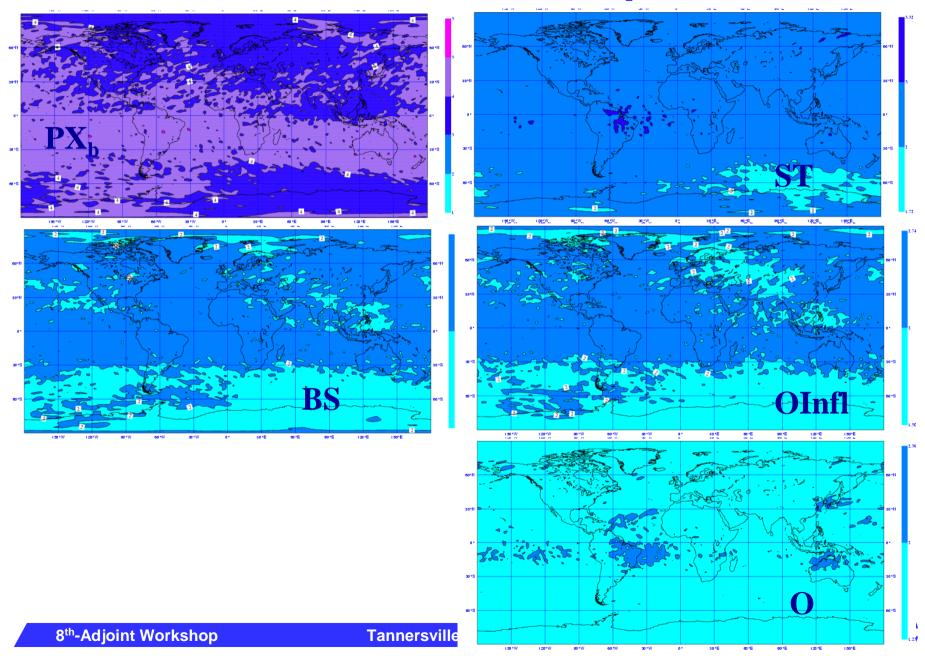
#### **Ensemble Data Assimilation: spread U L10**



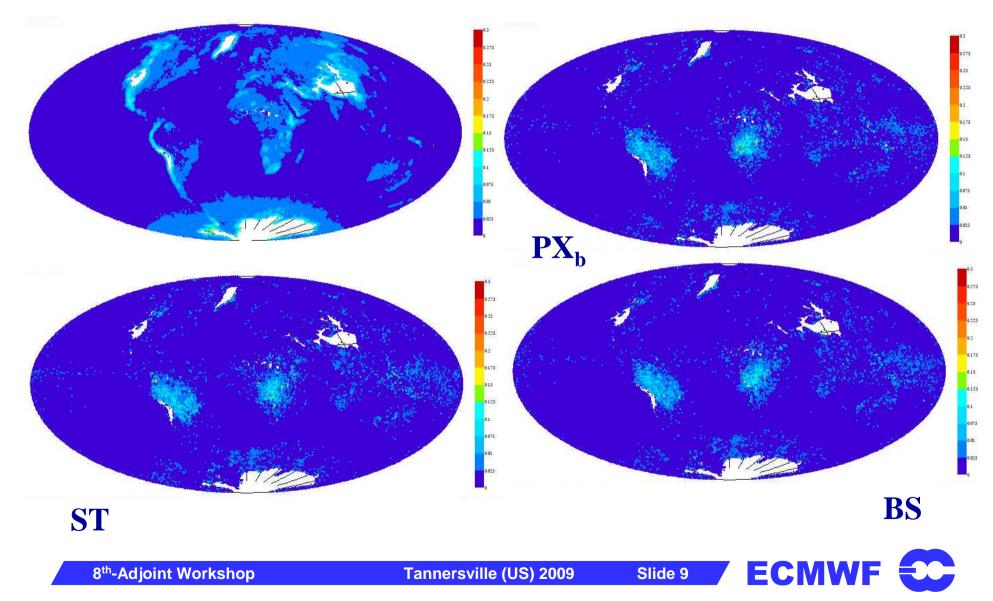
#### **Ensemble Data Assimilation: spread U L78**



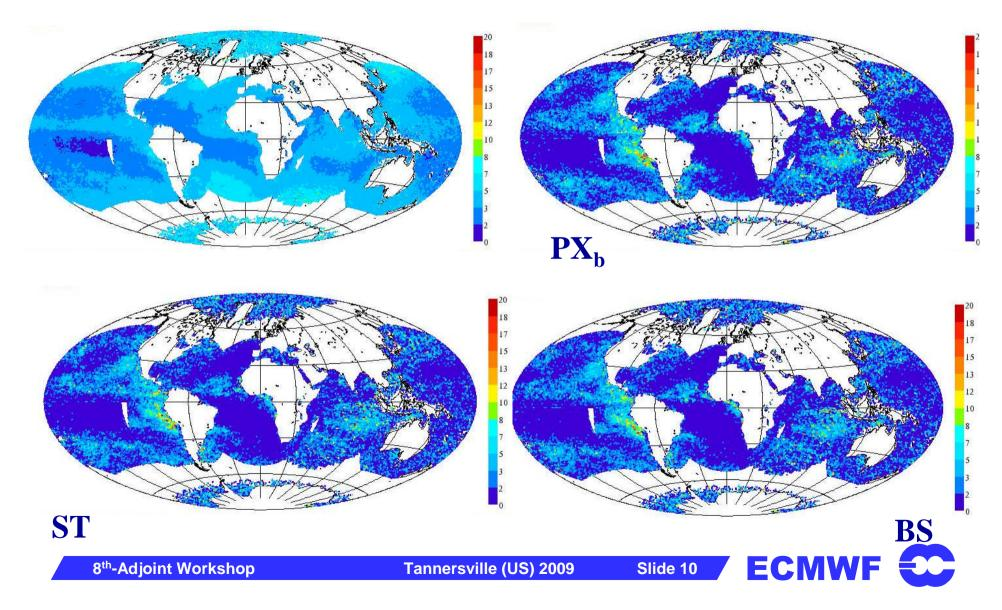
#### **Ensemble Data Assimilation: spread T L10**



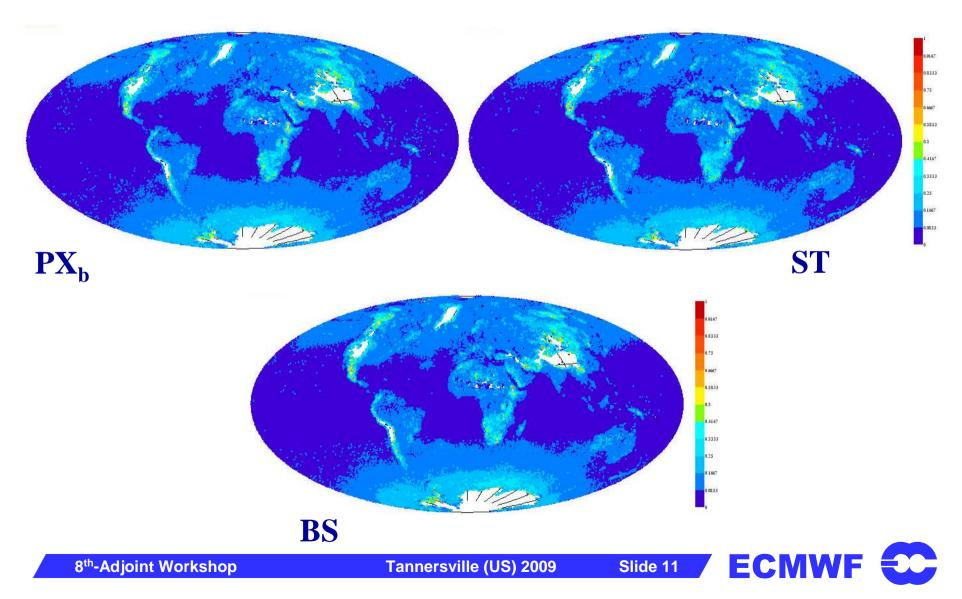
# Ensemble Data Assimilation: AMSUA ch 6 Desroziers et al. 2005 $HBH = E(d_b{}^a(d_b{}^o)^T) \qquad d_b{}^a = Hx_a - Hx_b \quad d_b{}^o = y - Hx_b$



# Ensemble Data Assimilation: AMV >700 hPa Desroziers et al. 2005 $HBH = E(d_b{}^a(d_b{}^o)^T) \qquad d_b{}^a = Hx_a - Hx_b \quad d_b{}^o = y - Hx_b$



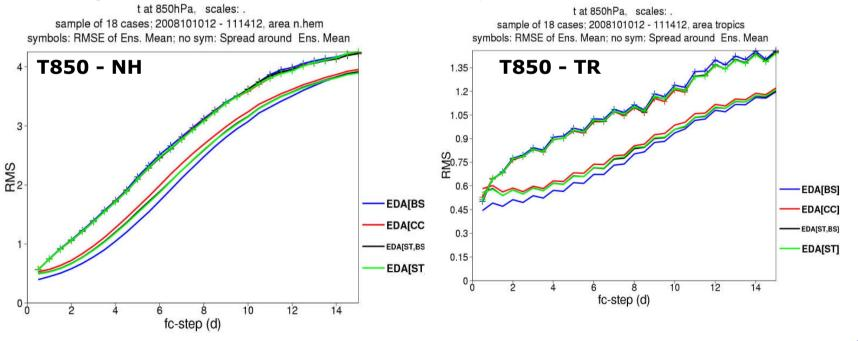
# EnDA: Observation Influence AMSUA ch6 Cardinali et al. 2004 $\frac{\partial \mathbf{H} \mathbf{x}_a}{\partial \mathbf{y}} = \mathbf{K}^T \mathbf{H}^T \qquad \mathbf{K} = (\mathbf{B}^{-1} + \mathbf{H}^T \mathbf{R}^{-1} \mathbf{H})^{-1} \mathbf{H}^T \mathbf{R}^{-1}$



# 1. EDA[PX<sub>b</sub>], EDA[ST], EDA[BS], EDA[ST,BS]: STD/EM Roberto Buizza

In terms of T850, EDA[PX<sub>b</sub>] has the largest spread and EDA[BS] the smallest for the whole forecast range. Adding BS to ST has a negligible impact.

In terms of rmse of the ensemble-mean, EDA[PX<sub>b</sub>] and EDA[ST] have similar scores, both lower than EDA[BS] over NH in the medium-range, and over the tropics from ~ day 4.



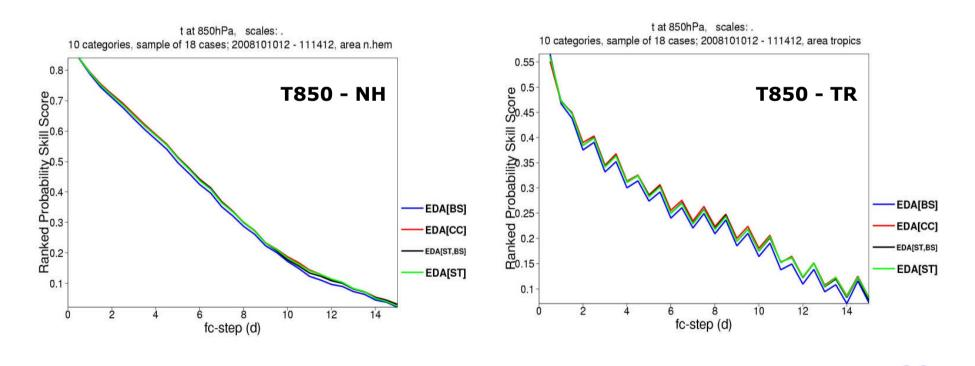
8<sup>th</sup>-Adjoint Workshop

Slide 12



## 1. EDA[PX<sub>b</sub>], EDA[ST], EDA[BS], EDA[ST,BS]: RPSS Roberto Buizza

In terms of RPSS for T850, EDA[BS] has the lowest scores. EDA[PX<sub>b</sub>], EDA[ST] and EDA[ST,BS] have very similar scores, better over both NH and the tropics. This is probably a consequence of the bettertuned ensemble spread.



8<sup>th</sup>-Adjoint Workshop

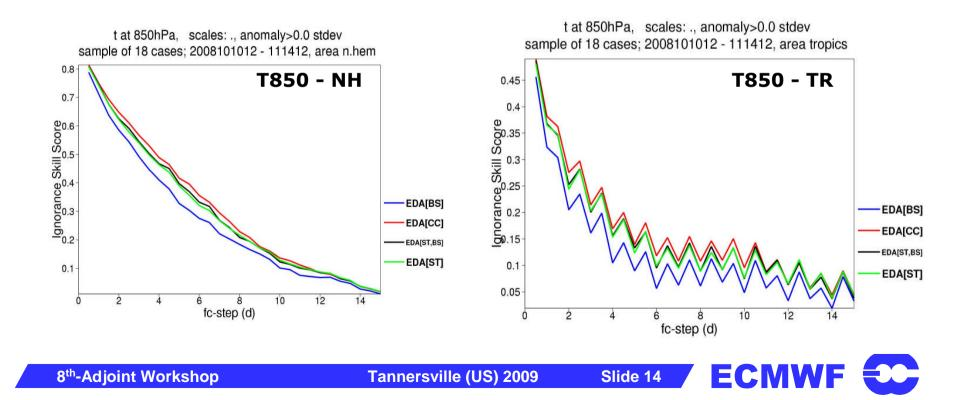
Tannersville (US) 2009

Slide 13

ECMWF **EC** 

# 1. EDA[PX<sub>b</sub>], EDA[ST], EDA[BS], EDA[ST,BS]: IGN Roberto Buizza

The ignorance score, which is more sensitive to the tail of the forecast probability distribution function, shows more differences between the experiments. In terms of IGN for T850, EDA[BS] has the lowest scores, followed by EDA[ST] and EDA[ST,BS], with EDA[PX<sub>b</sub>] showing the best results over both NH and the tropics.



### Perturbing the background state versus Others: Preliminary Conclusion

 Perturbing the background state add more spread in the tropics and extra-tropics

-The increase of spread is observed in areas where the model is known to be wrong

-The increase of spread is linked with the dynamic activity

•Very easy to maintain does not require tuning from one model-cycle to an other

•The diagnostic performed on the B matrix computed from different EnDA shows NO differences

-Need of further investigation on the B matrix computation (Derber et Bouttier 1998), in particular to the applied balance operator

 Preliminary results from EPS show larger spread in the Tropics and in the Extra-Tropics

ECMWF

Slide 15